ARTISTE PICASSO FC



FEATURES

620W 6,800K Cool White LED Engine

23,000+ Total Lumen Output

 7° to 55° Motorized Zoom

Full CMY Color Mixing System and Linear CTO Color Correction

6 Dichroic Colors including a High 87 CRI Filter

7 Rotating/Indexing Glass and 7 Static-Stamped Metal Interchangeable Gobos

4 Rotating Full Blackout Framing Blades

Full 360° Bi-Directional Animation Wheel

4-Facet and Linear Rotating Prisms and 2 Frost Filters

Internal Color, Framing, Prism, and Frost Macros

Motorized Iris with Variable Pulse Effects

Motorized Focus and Auto-Focus Feature

16-bit Pan, Tilt, and Dimming Control

Variable Dimming Curve Modes

High Speed Electronic Shutter and Strobe

Adjustable LED Refresh Rate Frequency and Gamma

Flicker Free Operation For Broadcast TV and FILM

Silent Fan Mode

DMX, RDM, Art-NET, and sACN Protocol Support

Elation's E-FLY™ Internal Wireless DMX Transceiver

Low Heat, Quiet Operation, Hibernation Mode (Power Save)



The **Artiste Picasso™** is a full-featured innovative theatrical-grade luminaire featuring a new 620W 6,800K Cool White LED engine with advanced optics that deliver over 23,000 total lumen output, ultra wide and fast 7° to 55° zoom, a full CMY color mixing system producing a full spectrum of shades from pastels to rich saturated colors, linear CTO color correction, 6 dichroic colors including a high 87 CRI filter, 7 rotating/indexing glass and 7 static-stamped metal interchangeable gobos, 4 rotating full blackout framing blades with +/- 45° individual blade rotation, full 360° bi-directional animation wheel, 4-facet and linear rotating prisms and 2 frost filters, internal color, framing, prism, and frost macros, motorized iris with variable pulse effects, motorized focus and auto-focus feature, 16-bit pan, tilt, and dimming control, variable dimming curve modes, high speed electronic shutter and strobe, adjustable LED refresh rate and gamma brightness for flicker free operation for TV and FILM, silent fan mode for noise-sensitive applications, DMX, RDM (Remote Device Management), Art-NET™, and sACN protocol support, Elation's E-FLY™ internal wireless DMX transceiver, locking 5pin XLR DMX, RJ45 ethernet, and power connections, full color 180° reversible LCD control panel, battery backup for display power, and a multi-voltage universal auto switching power supply (100-240v).



PRODUCT SPECIFICATIONS

SOURCE

620W 6,800K Cool White LED Engine 30,000 Hour Average LED Life*

*Test lab conditions. May vary depending on several factors including but not limited to: Environmental Conditions, Power/Voltage, Usage Patterns (On-Off Cycling), Control, and Dimming

PHOTOMETRIC DATA

23,000+ Total Lumen Output CRI 73 (87+ with HCRI filter) Zoom Range 7° - 55° Beam Angle 6.7° - 47.9° Field Angle 8.2° - 56°

EFFECTS

Motorized Zoom 4 Rotating Full Blackout Framing Blades +/-45° Framing Indexing Full 360° Bi-Directional Animation Wheel 4-Facet and Linear Rotating Prisms 2 Frost Filters Internal Color, Framing, Prism, and Frost Macros Motorized Iris with Variable Pulse Effects Variable 16-bit Dimming Curve Modes High Speed Electronic Shutter and Strobe Adjustable LED Refresh Rate Frequency and Gamma

COLOR

Full CMY Color Mixing System Linear CTO Color Correction 6 Dichroic Colors including High 87 CRI Filter

GOBOS

2 Gobo Wheels

7 Rotating / Indexing Interchangeable Glass Gobos 7 Interchangeable Static-Stamped Metal Gobos

CONTROL / CONNECTIONS

2 DMX Channel Modes (36 / 62 channels) 16-bit Pan, Tilt, and Dimming Control Motorized Focus and 5-15m Auto-Focus Presets DMX, RDM, Art-NET, and sACN Protocol Support Elation's E-FLY™ Internal Wireless DMX Transceiver 6 Button Touch Control Panel Full Color 180° Reversible LCD Menu Display 8 / 16 Bit Resolution Adjustable Movement Hibernation Mode (Power Save) Locking 5pin XLR DMX, RJ45 Ethernet, and Power With Wired Digital Communication Network

SIZE / WEIGHT

Length: 18.0" (457mm) Width: 21.5" (544.5mm) Vertical Height: 29.8" (757.5mm) Weight: 84.0 lbs. (38.1kg)

ELECTRICAL / THERMAL

AC 100-240V - 50/60Hz 1000W Max Power Consumption 14°F to 113°F (-10°C to 45°C) BTU/hr (+/- 10%) 3410

APPROVALS / RATINGS CE | cETLus | IP20



ORDERING INFORMATION	
EAP437	ARTISTE PICASSO FC™
TRIGGER CLAMP	Heavy Duty Wrap Around Hook Style Clamp
EFL001	E-FLY™ Wireless DMX Transceiver
AC5PDMX5PRO	5 ft. (1.5m) 5pin PRO DMX Cable
NEU088	3 ft. (1m) Locking Power Link Cable
CAT6PRO5	5 ft. (1.5m) CAT6 Ethernet Cable
	Additional cable lengths available

PHOTOMETRIC DATA 15 49.2 10 32.8 20 65.6 3.3 16.4 2818 lx 5011 lx 11274 lx 45095 b 1127376 lx Lux* Foot Candles 104737 fc 4189 fc 1047 fc 465 fc 262 fc Beam Width (meter) 10.4 Distance (meter) 15 49.2 16.4 3.3 107 lx 190 lx 427 lx 1708 lx 42699 lx Lux* 49.4° Foot Candles 3967 fc 159 fc 40 fc *measured at center of beam 18 fc 10 fc Beam Width (meter) Beam Width (feet) 13.8 45.3 18 4

COLORS AND GOBOS

COLOR WHEEL COLOR FLAGS CYAN MAGENTA YELLOW C.T.O. HALF MINUS RED GREEN ORANGE Pos. 1 Pos. 2 Pos. 6

INTERCHANGEABLE-ROTATING GLASS GOBO WHEEL 1











Pos. 5





Pos. 3 **INTERCHANGEABLE STATIC-FIXED METAL GOBO WHEEL 2**



Pos. 1



Pos. 2





Pos. 4







Pos. 1

Pos. 2

Pos. 3

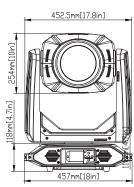
Pos. 4 Pos. 5

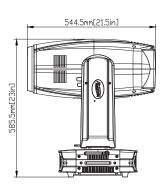
Pos. 7 Pos. 6

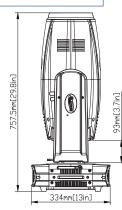
IMPORTANT NOTICE REGARDING GOBO DIMENSIONS AND CUSTOM GOBOS

Due to the extreme high temp optical system, special material and design requirements are required. Please contact ELATION Customer Support for specific details.

DIMENSIONAL DIAGRAMS









Specifications are subject to change without notice ©Elation Professional 10/06/20