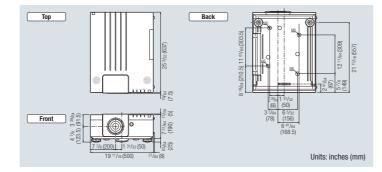
Dimensions



Optional Accessories



Specifications

Model		XG-P610X
Display device		0.7" DLP® chip x 3
Resolution		XGA (1,024 x 768)
Brightness		6,000 ANSI lumens
Contrast ratio		1,800:1
Lens	F number	F2.5
	Zoom	Power, x1.25 (f=25.5 - 32.0 mm)
	Focus	Power
	Lens shift	Power (V : ±55%, H : ±35%)
Picture size		60" (152 cm) to 300" (762 cm)*5
Projection distance		60": 2.2 - 2.7 m, 100": 3.7 - 4.6 m, 300": 11.0 - 13.7 m
Input signals	Computer RGB	UXGA***2*3, SXGA+**, SXGA**, WXGA**, XGA, SVGA, VGA
		Mac 21"*1, 19", 16", 13"
	DTV	1080P⁴, 1080I, 720P, 576P, 576I, 540P, 480P, 480I
		NTSC, PAL, SECAM
Input terminals	HDMI	x1
	DVI-D (Compatible with HDCP)	x1
	Computer / Component (5-BNC)	x1
	Computer / Component (mini D-sub 15 pin)	r k
	S-Video (mini DIN 4pin)	x1
	Video (RCA)	x1
	Audio (ø3.5 mm stereo mini jack)	x3
	Audio (RCA)	x2 (LR)
Output terminals	Computer / Component (mini D-sub 15 pin)	x1
	Audio (ø3.5 mm stereo mini jack)	x1 (variable audio output)
Control and communication terminals	LAN (RJ-45)	x1
	RS-232C (D-Sub 9 pin)	x1
	Wired remote (ø3.5 mm stereo mini jack)	x1
Horizontal frequency		15 – 126 kHz
Vertical frequency		43 – 200 Hz
Speaker		3 W x 2 (stereo)
Fan noise		37 dB (Eco mode off), 34 dB (Eco mode on)
Projection lamp		280 W x 2
Lamp life		2,000 hours (Eco mode off), 3,000 hours (Eco mode on)
On-screen display languages		English, German, Spanish, Dutch, French, Italian, Swedish, Portuguese, Simplified Chinese, Korean, Japanese, Russian, Arabic, Polish, Turkish
Rated voltage		AC 100-240 V
Rated frequency		50/60 Hz
Input current		7.J.A
Power consumption (standby)		755 W (16.7 W) with AC 100 V, 710 W (16.9 W) with AC 240 V
Heat dissipation		2,832 BTU/hour (Eco mode off) with AC 100 V, 2,663 BTU/hour (Eco mode off) with AC 240 V
Operation temperature		41°F to 104°F (+5°C to +40°C)
Dimensions (main body only) W x H x D		19.7" x 7.5" x 25.1" (500 x 190 x 637 mm)
Weight (approx.)		57.4 lbs. (26.0 kg) (with lens) / 54.0 lbs. (24.5 kg) (without lens)
Supplied accessories		Remote control (with backlight), two R-6 AA batteries, power cord (6' (1.8 m)), RGB cable (10' (3.0 m)), lens cap (attached), operation manual, CD-ROM

- The XG-P610X-N (with no lens included) is also available. The figures in the specification chart above are values measured with the XG-P610X employing a standard lens or the optional AN-P18EZ lens.
 Only computer signals and component signals input from the 15-pin mini D-sub input terminal or 5-BNC terminal are output from the 15-pin mini D-sub output terminal. Audio signals input to the XG-P610X are output from the audio output terminals.
 Design and specifications are current as of April 2008, but are subject to change without notice.

 *1 Compatible in the advanced intelligent compression. *2 Compatible in intelligent compression. *3 Analogue RGB signal only *4 When this signal is input, the image is compressed before it is displayed on the screen.


 *5 For the AN-P18EZ standard lens only. For the AN-P8EX, the picture size is 80" to 150". For other optional lenses it is 60" to 250".

 DLP® and the DLP logo are resistered trademarks of Texas Instruments. All company and/or product names are trademarks and/or registered trademarks of their respective manufacturers. Sharp makes no warranties or representations of any kind with the manufacturers of the product at the time of shipment and are stated based on ISO 21118-2005.





XG-P610X Three-Chip DLP® Projector

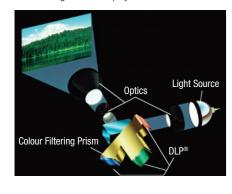


Sharp's New 3-Chip DLP® Projector Delivers Enhanced Colour Reproduction, Brightness and Reliability for System Integration, Rental & Staging and Other Large-Venue Installations.

Cutting-Edge Optical Technology

6,000 ANSI Lumen High Brightness with Unique Dual-Lamp System With Sharp's advanced DLP® Optical Engine and dual 280-W high-brightness lamps, the XG-P610X achieves 6,000 ANSI lumen*1 high brightness, delivering bright, clear images in large highly lit rooms.

Three-Chip DLP® Projection System In a three-chip DLP® system, each DLP® chip processes only one of three colours (red, green or blue) in the white light source divided with prisms, providing stunning images without colour breaking even for large-venue displays.



Colour Management System

adjustment of colour.

The level of colour shade, chroma and tone can be

set for each of six colours (red, yellow, green cyan,

blue, magenta), making possible more subtle

Four-Mode Lamp Switchover System XG-P610X employs a four-mode lamp switchover system (single/dual-lamp projection, Eco mode on/off). This allows you to choose the lamp arrangement to suit your needs.

Plus, even if one lamp burns out, projection performance can be maintained by using the other lamp without interruption.

Image with dual-lamp projection

SHARP Computer and Video Integrated Composer (CV-IC) II System

PMD-IP Conversion



Pattern-Matching Motion-Detective

With Pattern-Matching Motion-Detective PMD-IP

Conversion, correlated pattern matching that was

impossible with pixel conversion is measured by

sampling the pattern information with a length of

produces horizontally slanted lines and smoothes

edges, providing high-quality pictures.

visual data. The resulting new pattern in the middle

1,800:1 High Contrast for Big-Screen

The DLP® optical system prevents light leakage compared with LCD projection and provides sharper blacks in black parts and a 1,800:1 high

Long-Life High-Performance DLP® Chip DLP® chip formation with finely structured mirrors provides stable performance and delivers high-quality pictures for longer periods. The DLP® chip in the XG-P610X achieves a lifetime of 20.000 hours*3.

Sealed Optics

The optical mechanism of DLP® system projectors is sealed in its structure, preventing dust, dirt and smoke from entering core parts of the optics.

- ¹ Brightness values indicate overall average values of the product at the time of shipment and are stated based on ISO 21118-2005.
- The brightness with Eco mode on is about 77% of the brightness with Eco mode off. The brightness for single-lamp projection is $50\% \pm 10\%$ of the
- 3 The lifespan is measured at the surrounding temperature of 25°C. This is a

Enhanced Three-Two Pulldown (NTSC)*

Using the Film mode, the XG-P610X can beautifully

reproduce movie film recorded in 24-Hz progressive

* This mode is includes Two-Two Pulldown for PAL signals including 50-fps images.

Reduces picture blur and provides clear pictures.

Adds video images onto a data screen image.

Video Noise Reduction

Picture-in-Picture

Adjustable range

Helps to provide a high-quality image.

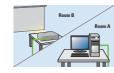
SHARP Unique Network System

Web Browser Control

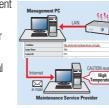
Web browser control enables remote access and management of the projector by utilizing built-in firmware without the need for additional special software.

Remote Access for Control and Adjustment Projector control functions, including power on, input select, volume, and AV mute, can be controlled and

adjusted by a computer even in another room.



Email is automatically sent to appointed addresses when detecting an error message, such as the lamp going out, unusual heating or cooling fan breakdown.



Link to a Specific Website for Service and Support

for maintenance service and support. For example, notify that the lamp is burnt out, to a web address

The address accessed for maintenance is also shown on the display.



Control with Downloadable Display Manager

A greater variety of network projector control options can be used when the Sharp Display Manager* is installed on the main computer.

Remote Access for Multiple and Group Projector Control

A management computer can control multiple projectors simultaneously.

Periodic/Error Diagnosis and Auto **Email Alert**

The Display Manager sends periodic reports and an error message as well as directly adjusts the projector gamma values and other projector conditions.

Theft Detection and Message (Network Surveillance System)

A warning message will appear on the screen of a computer when projector cables are disconnected.

PJLink™ Capability

The XG-P610X is compatible with devices that support PJLink™, enabling systems to be easily built for centralized management and operation using a

For additional information about the PJLink™, visit http://pjlink.jbmia.or.jp/english/

PARTHERS

inconcert

Control System Compatibility The XG-P610X provides

superior compatibility with various control systems such as Crestron, AMX and Extron

without hassle.

Digital Keystone Correction

Conventional systems have difficulty adjusting a slanted screen horizontally and vertically without jag lines. The new system easily compensates for pictures projected on angles both horizontally and vertically by only spotting four points on the screen. Even when projection on an angle is needed, preparation and adjustment are quick and easy, allowing you to start presentations smoothly and

Presentation Convenience

34dB Low Fan Noise (Eco Mode On) The intelligent multiple-fan control system eliminates

annoying sound during presentations and meetings.

The XG-P610X is equipped with a mechanical

shutter that can momentarily black out a projected

image when necessary. Also, the remote control has

separate buttons for opening and closing the shutter.

Wide Range of Connection Terminals

AV/PC terminals including HDMI and HDCP-compatible

The projector is equipped with a wide variety of

DVI terminals to meet the needs of digital content.

Mechanical Shutter

Back-Lit Remote Control

Applications with screen displaying

PowerPoint® can be easily moved

can be moved by remote control*.

Plus, the remote control can be

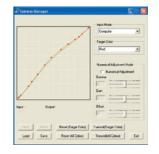
easily operated with a backlight.

* Optional AN-MR2 remote receiver is required.

forward or backward and the cursor

presentation software such as


with Mouse



- the Sharn Global Website for free

- Image Capture
- Keylock Function
- System Lock Function

Diagnosis and Auto Email Alert



The projector can be registered to a specific website the projector can send an error message, such as to

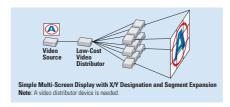
automatically selected.



Other Outstanding Features

Low-Cost Video Wall

Usually, a costly image-processing device is required to set up a video wall projection. However, this projector has built-in video wall capability that eliminates the need for additional costly equipment.



Stack Setting Function

Multiple projectors can be assigned master and slave functionality and connected with commercially available LAN cables. This allows you to control multiple projectors with one remote control during stack projection or video wall projection.

Direct Power Off Function

The Direct Power Off Function provides convenience for a variety of applications by keeping the cooling fan operating even after the power supply has been turned off. This lets users immediately unplug the projector and take it from the location because there is no need to wait for the projector to cool down. Along with Direct Power Off, the Direct Power On Function also helps control the power simultaneously for multiple projectors by using the room's primary power switch.

Customizable Gamma Correction

The projector's gamma values can be set directly from a computer using the Sharp Gamma Manager*.

- * Sharp Display Manager and Gamma Manager can be downloaded from Sharp Global Website: http://sharp-world.com/projector
- High-Speed Auto Response Adjust (ARA)
- Sharp Original Pull-Down Menu GUI (Graphical User Interface): 16 languages selectable.
- High-Quality Video Circuits (3D Y/C Separation Digital Comb Filter, Noise Reduction, Colour Transient and Y Delay, Colour Temperature Adjustment)
- New Auto Search



Spot four points at

Presentation Support Tools (Break Timer, Enlarge, Freeze)

Flexible Installation System Powered Vertical/Horizontal Lens

get the best viewing picture

Shift Control The powered lens shift control mechanism enables

Seven Interchangeable Lenses The XG-P610X may be used with seven optional interchangeable lenses to meet a wide variety of easy horizontal and vertical lens shift positioning to applications and projection situations.

Plus, the bayonet system enables easy lens

